

For Lease | \$35.00 SF/yr (NNN)

# PRIME DOWNTOWN KIRKLAND RETAIL SPACE

52 Lakeshore Plaza, Kirkland, WA 98033



#### **PROPERTY HIGHLIGHTS**

- Prime Downtown Kirkland Retail
- · Faces Kirkland waterfront
- Newly renovated building
- Includes use of outdoor deck
- Common ADA baths

Presented by

Steve Booth

sbooth@remax.net

425.444.4345

Blake Stedman

bstedman@remax.net 425.652.1722

12,728 SF | 52 LAKESHORE PLAZA | KIRKLAND, WA

## **Executive Summary**



#### **OFFERING SUMMARY**

Building Size: 12,728

Zoning: CBD 2

Year Built: 1920

Renovated: 2017

Lot Size: 0.19 Acres

Market: Kirkland

Available SF: 1,859 SF

Lease Rate: \$35.00 SF/yr (NNN)

Submarket: Downtown Kirkland

Traffic Count: 19,700

#### PROPERTY OVERVIEW

For Lease. Prime Downtown Kirkland Retail Space in newly renovated property. Walk to Kirkland Waterfront with Lake Washington view from space and use of private deck facing the waterfront. 1859 rsf with windows and door facing Lk Washington and back storage area. Common ADA baths with 2017 renovation. Owner will consider Tenant installation of hood/fan for an approved restaurant or bakery use.

#### PROPERTY HIGHLIGHTS

- Prime Downtown Kirkland Retail
- Faces Kirkland waterfront
- · Newly renovated building
- · Includes use of outdoor deck
- · Common ADA baths




O. 425.652.1722 bstedman@remax.net 12,728 SF | 52 LAKESHORE PLAZA | KIRKLAND, WA

### **Additional Photos**







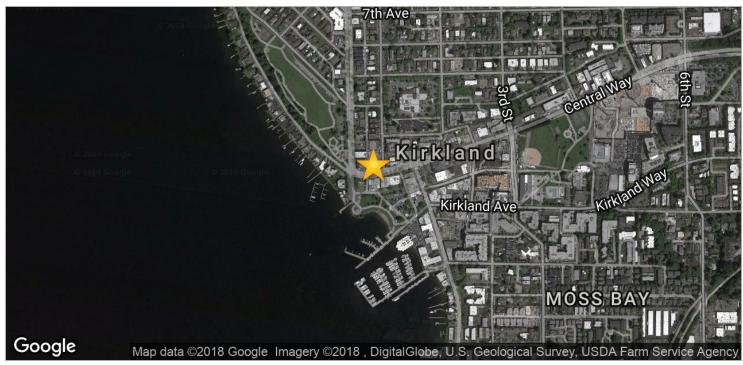








## Location Maps

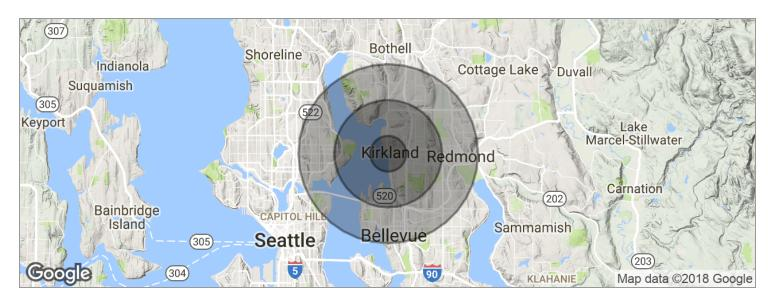






12,728 SF | 52 LAKESHORE PLAZA | KIRKLAND, WA

### Demographics Map



POPULATION	1 MILE	3 MILES	5 MILES
Total population	9,056	79,695	224,889
Median age	39.7	38.9	37.9
Median age (Male)	39.3	38.2	37.1
Median age (Female)	40.2	39.7	38.9
HOUSEHOLDS & INCOME	1 MILE	3 MILES	5 MILES
HOUSEHOLDS & INCOME  Total households	1 MILE 4,422	3 MILES 35,082	<b>5 MILES</b> 98,766
Total households	4,422	35,082	98,766

<sup>\*</sup> Demographic data derived from 2010 US Census

