±2,085 SF SHOP SPACE AVAILABLE











CONTACT US

Meaghan Haley

Associate +1 415 772 0202 meaghan.haley@cbre.com Lic. 1889217



Glen Cove Shopping Center

VALLEJO, CA





PROJECT HIGHLIGHTS

- + ±2,085 SF ground floor retail space
- + Pylon signage available
- + Easy access off I-780 with strong visibility
- + Anchored by high volume Safeway
- + Residential neighborhood with healthy demographics
- + Food uses allowed







2018 DEMOGRAPHICS

	1 Mile	3 Mile	5 Mile
Population	12,737	89,006	152,578
Average HH Income	\$96,529	\$94,509	\$94,054
Daytime Population	8,337	80,058	142,497

TRAFFIC COUNT

I-780 @ Glen Cove 56,000 ADT (2014)

© 2018 CBRE, Inc. All rights reserved. This information has been obtained from sources believed reliable, but has not been verified for accuracy or completeness. You should conduct a careful, independent investigation of the property and verify all information. Any reliance on this information is solely at your own risk. CBRE and the CBRE logo are service marks of CBRE, Inc. All other marks displayed on this document are the property of their respective owners. Photos herein are the property of their respective owners. Use of these images without the express written consent of the owner is prohibited.





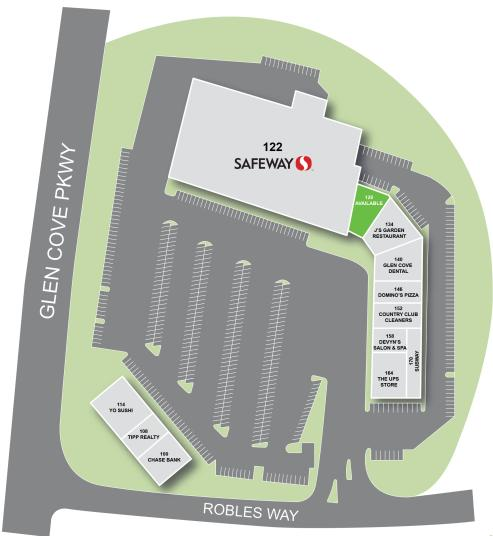


Glen Cove Shopping Center

VALLEJO, CA







#	TENANTS
100	Chase Bank
108	TIPP Realty
114	Yo Sushi
122	Safeway
128	±2,085 SF AVAILABLE
134	J's Garden Restaurant
140	Glen Cove Dental
146	Domino's Pizza
152	Country Club Cleaners
158	Devyn's Salon & Spa
164	The UPS Store
170	Subway



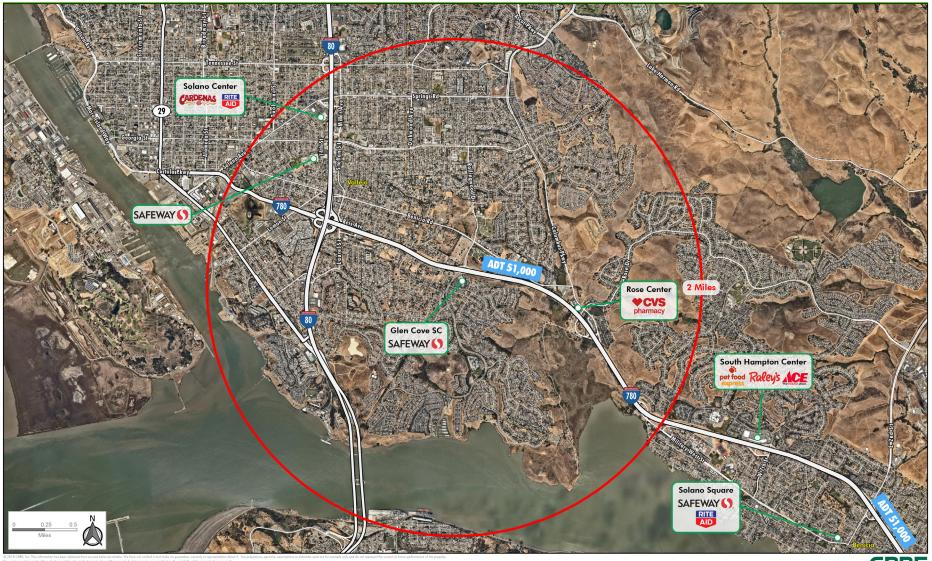
Glen Cove Shopping Center

VALLEJO, CA





RETAIL AERIAL



Glen Cove Shopping Center

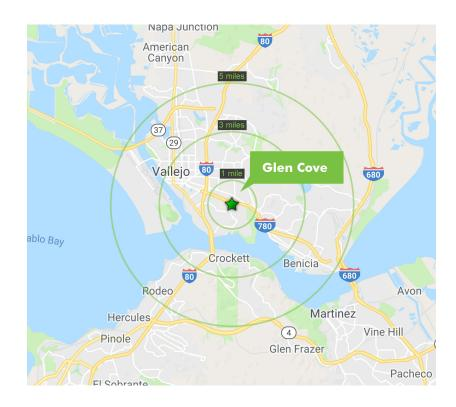
VALLEJO, CA





DEMOGRAPHICS

Population	1 Mile	3 Mile	5 Mile
2018 Population - Current Year Estimate	12,737	89,006	152,578
2023 Population - Five Year Projection	13,136	92,247	158,268
2010 Population - Census	12,371	85,423	146,144
Households			
2018 Households - Current Year Estimate	4,190	32,931	55,745
2023 Households - Five Year Projection	4,319	34,124	57,803
2010 Households - Census	4,067	31,567	53,367
2018 Average Household Size	3.02	2.68	2.71
Household Income			
2018 Average Household Income	\$96,529	\$94,509	\$94,054
2023 Average Household Income	\$115,438	\$111,891	\$111,256
2018 Median Household Income	\$76,528	\$70,790	\$70,748
2023 Median Household Income	\$90,877	\$81,874	\$81,803
Housing Units			
2018 Housing Units	4,424	35,285	59,700
2018 Vacant Housing Units	5.3%	6.7%	6.6%
2018 Occupied Housing Units	94.7%	93.3%	93.4%
Daytime Population			
2018 Daytime Population	8,337	80,058	142,497



Meaghan Haley

Associate +1 415 772 0202 meaghan.haley@cbre.com Lic. 1889217

